

Road America Hoosier Super Tour

Group 3 EP,FP,HP,GTL,B-Spec

Road America 3 Segments 4.048 miles

Grp 3 EP,FP,HP,GTL,B-Spec Qual 1

6/12/2020 14:05

Qualifying (20:00 Time) started at 14:26:59

(34) Jesse Prather

Lap	Time of Day	Lap Tm	Spd	S1 Tm	S2 Tm	S3 Tm
1	4:30:35.921	3:11.977	85.646		1:12.766	49.420
2	4:33:06.115	2:30.194	138.866	43.114	**:01.876**	**45.204**
3	4:36:08.157	3:02.042	86.097	47.876		
4	4:38:42.397	2:34.240	**140.536**	41.947	1:04.144	48.149
5	4:41:11.656	**2:29.259**	136.548	**41.758**	1:02.061	45.440
p6	4:44:01.975	2:50.319	134.748	45.036	1:02.350	

(38) Tim Schreyer

Lap	Time of Day	Lap Tm	Spd	S1 Tm	S2 Tm	S3 Tm
1	4:30:08.125	3:01.374	99.262		1:08.866	47.613
2	4:32:43.504	**2:35.379**	122.811	**44.403**	**:04.908**	**46.068**
p3	4:35:39.904	2:56.400	116.513	46.663	1:06.545	
4	4:41:25.000	5:45.096	114.555		1:06.191	48.465
5	4:44:02.152	2:37.152	**142.564**		1:05.060	48.202

(55) Ethan Shippert

Lap	Time of Day	Lap Tm	Spd	S1 Tm	S2 Tm	S3 Tm
1	4:31:31.360	3:07.843	112.972		1:08.468	50.982
2	4:34:11.912	2:40.552	**142.627**	46.152	1:05.314	49.086
3	4:36:49.656	2:37.744	120.815	45.819	1:04.345	47.580
4	4:39:27.865	2:38.209	119.754	46.553	1:03.810	47.846
5	4:42:03.811	**2:35.946**	120.637	**45.217**	**:03.299**	**47.430**

(51) Ken Kannard

Lap	Time of Day	Lap Tm	Spd	S1 Tm	S2 Tm	S3 Tm
1	4:30:16.342	2:58.654	107.198		1:09.373	49.310
2	4:32:55.528	2:39.186	126.222	47.032	1:04.448	**47.706**
3	4:35:39.217	2:43.689	92.108	47.368	1:08.349	47.972
4	4:38:20.306	2:41.089	126.809	45.815	1:06.412	48.862
5	4:40:58.079	**2:37.773**	126.613	45.847	**:03.972**	47.954
6	4:43:35.959	2:37.880	**147.800**	**45.577**	1:04.295	48.008

(20) Lance Loughman

Lap	Time of Day	Lap Tm	Spd	S1 Tm	S2 Tm	S3 Tm
1	4:30:12.550	2:59.811	105.811		1:09.312	48.821
2	4:32:50.493	**2:37.943**	**147.204**	**44.925**	1:05.548	47.470
3	4:35:33.070	2:42.577	100.729	48.876	1:06.867	**46.834**
4	4:38:14.989	2:41.919	121.533	45.313	1:07.923	48.683
5	4:40:53.285	2:38.296	124.115	45.703	**:04.800**	47.793
p6	4:44:00.903	3:07.618	114.075	45.283	1:10.885	

(70) Daniel Williams

Lap	Time of Day	Lap Tm	Spd	S1 Tm	S2 Tm	S3 Tm
1	4:32:46.827	3:42.401	65.538		1:10.306	48.676
2	4:35:32.159	2:45.332	107.905	51.894	1:05.344	**48.094**
3	4:38:11.517	2:39.358	121.896	45.938	1:05.212	48.208
4	4:40:49.626	**2:38.109**	**143.553**	**45.425**	1:04.365	48.319
5	4:43:32.011	2:42.385	123.181	46.254	**:04.324**	51.807

(9) Charlie Campbell

Lap	Time of Day	Lap Tm	Spd	S1 Tm	S2 Tm	S3 Tm
1	4:30:37.387	3:12.074	84.759		1:12.961	50.326
2	4:33:19.823	2:42.436	108.477	46.496	1:07.545	48.395
3	4:35:58.663	2:38.840	122.078	45.557		
4	4:38:42.090	2:43.427	121.896	45.531	1:09.002	48.894
5	4:41:20.570	**2:38.480**	**147.800**	**44.922**	**:05.588**	**47.970**
p6	4:44:17.408	2:56.838	125.448	44.948	1:06.517	

(8) Don Tucker

Lap	Time of Day	Lap Tm	Spd	S1 Tm	S2 Tm	S3 Tm
1	4:33:03.242	2:57.842	108.622		1:06.653	48.623
2	4:35:57.074	2:53.832	88.424	50.115	1:13.202	50.515
3	4:38:44.633	2:47.559	112.044	46.347	1:12.681	**48.531**
4	4:41:25.135	2:40.502	123.367	**44.426**	1:07.255	48.821
5	4:44:03.792	**2:38.657**	**149.009**	45.264	**:04.332**	49.061

(78) Christopher Bovis

Lap	Time of Day	Lap Tm	Spd	S1 Tm	S2 Tm	S3 Tm
1	4:31:58.551	3:36.142	79.642		1:22.624	54.599
2	4:34:50.759	2:52.208	94.997	51.416	1:10.257	50.535
3	4:37:35.686	2:44.927	112.817	50.653	1:05.662	48.612
4	4:40:14.777	2:39.091	122.995	46.086	1:04.520	**48.485**
5	4:42:53.566	**2:38.789**	**143.927**	**45.495**	**:04.284**	49.010

(1) Eric Prill

Lap	Time of Day	Lap Tm	Spd	S1 Tm	S2 Tm	S3 Tm
1	4:30:36.807	3:15.182	91.184		1:13.811	50.968
2	4:33:19.726	2:42.919	110.679	46.901	1:07.515	48.503
3	4:35:59.012	2:39.286	126.222	45.484		
4	4:38:42.856	2:43.844	117.013	46.224	1:08.738	48.882
5	4:41:21.972	**2:39.116**	128.604	45.051	**:05.914**	**48.151**
p6	4:44:19.530	2:57.558	**149.829**	**44.300**	1:06.150	

(05) Craig Chima

Lap	Time of Day	Lap Tm	Spd	S1 Tm	S2 Tm	S3 Tm
1	4:32:12.889	3:04.991	99.022		1:07.393	48.558
2	4:34:59.881	2:46.992	116.846	49.592	1:08.359	49.041
3	4:37:41.131	2:41.250	105.131	47.275	1:05.770	**48.205**
4	4:40:20.259	**2:39.128**	120.459	46.261	1:04.613	48.254
5	4:42:59.571	2:39.312	**141.173**	**46.189**	**:04.238**	48.885

(52) Mason Workman

Lap	Time of Day	Lap Tm	Spd	S1 Tm	S2 Tm	S3 Tm
1	4:30:07.637	3:07.993	118.368		1:08.361	50.080
2	4:32:47.802	2:40.165	123.553	46.734	**:04.690**	48.741
3	4:35:42.079	2:54.277	70.816	52.032	1:12.559	49.686
4	4:38:24.835	2:42.756	123.553	46.267	1:04.926	51.563
5	4:41:04.117	**2:39.282**	**144.304**	**45.705**	1:04.864	**48.713**
6	4:43:45.225	2:41.108	123.927	45.713	1:06.311	49.084

(47) David Bednarz

Lap	Time of Day	Lap Tm	Spd	S1 Tm	S2 Tm	S3 Tm
1	4:31:56.863	3:17.859	115.038		1:13.307	51.217
2	4:34:43.754	2:46.891	111.433	48.716	1:09.031	49.144
3	4:37:23.533	**2:39.779**		**46.110**	**:05.434**	**48.235**
4	4:40:07.257	2:43.724	**144.304**	46.267	1:07.701	49.756
p5	4:43:14.044	3:06.787	124.304	46.780	1:07.607	

(48) Michael Sturm

Lap	Time of Day	Lap Tm	Spd	S1 Tm	S2 Tm	S3 Tm
1	4:32:03.834	3:19.143	102.754		1:13.859	52.717
2	4:34:54.442	2:50.608	109.494	51.529	1:09.391	49.688
3	4:37:43.040	2:48.598	114.876	49.139	1:08.560	50.899
4	4:40:23.905	**2:40.865**	**144.683**	46.377	**:05.746**	**48.742**
5	4:43:05.144	2:41.239	121.173	**46.262**	1:05.908	49.069

(57) Stephen Cugliari

Lap	Time of Day	Lap Tm	Spd	S1 Tm	S2 Tm	S3 Tm
1	4:32:40.790	3:28.436	94.230		1:13.862	59.488
2	4:35:46.138	3:05.348	67.374	1:00.593	1:14.043	50.712
3	4:38:38.231	2:52.093	83.376	53.168	1:09.339	49.586
4	4:41:27.114	2:48.883	99.504	48.585	1:10.998	**49.300**
5	4:44:08.673	**2:41.559**	**141.353**	**46.701**	**:04.979**	49.879

(83) Sam Halkias

Lap	Time of Day	Lap Tm	Spd	S1 Tm	S2 Tm	S3 Tm
1	4:31:47.409	3:22.012	92.945		1:16.104	54.267
2	4:34:29.891	2:42.482	122.443	45.990	1:07.183	49.309
3	4:37:12.031	2:42.140				49.724
4	4:39:53.856	**2:41.825**	**147.601**		**:06.440**	49.042
5	4:42:35.858	2:42.002	126.809	**44.716**	1:08.346	**48.940**

(18) Steve Sargis

Lap	Time of Day	Lap Tm	Spd	S1 Tm	S2 Tm	S3 Tm
1	4:32:32.642	3:17.877	86.920		1:12.006	50.872
2	4:35:18.883	2:46.241	116.017	48.727	1:06.770	50.744
3	4:38:04.065	2:45.182	109.202	47.886	1:07.200	50.096
4	4:40:46.910	2:42.845	**141.533**	47.546	1:05.867	**49.432**
5	4:43:29.080	**2:42.170**	117.517	**47.304**	**:05.171**	49.695

(28) David Strittmatter

Lap	Time of Day	Lap Tm	Spd	S1 Tm	S2 Tm	S3 Tm
1	4:31:37.026	3:24.928	64.201		1:14.956	51.337
2	4:34:21.547	2:44.521	119.230	47.957	1:06.839	49.725
3	4:37:06.969	2:45.422				49.960
4	4:39:49.834	**2:42.865**	120.994		**:06.156**	**49.126**
5	4:42:34.149	2:44.315	**141.353**	**46.334**	1:06.774	51.207

(120) Christopher Schaafsma

Lap	Time of Day	Lap Tm	Spd	S1 Tm	S2 Tm	S3 Tm
1	4:30:13.127	3:09.061	90.578		1:10.795	50.290
2	4:32:57.650	2:44.523	118.026	47.367	1:07.030	50.126



Road America Hoosier Super Tour

Group 3 EP,FP,HP,GTL,B-Spec

Road America 3 Segments 4.048 miles

Grp 3 EP,FP,HP,GTL,B-Spec Qual 1

6/12/2020 14:05

Qualifying (20:00 Time) started at 14:26:59

Lap	Time of Day	Lap Tm	Spd	S1 Tm	S2 Tm	S3 Tm
3	4:35:59.057	3:01.407	113.600	49.123	1:20.929	51.355
4	4:38:47.490	2:48.433	**118.368**	47.741	1:10.277	50.415
5	4:41:30.560	**2:43.070**	112.817	**47.048**	1:06.346	**49.676**
6	4:44:14.505	2:43.945	117.686	47.247	**:05.649**	51.049

(54) Chuck Mathis

Lap	Time of Day	Lap Tm	Spd	S1 Tm	S2 Tm	S3 Tm
1	4:32:25.885	3:15.602	95.775		1:11.190	51.139
2	4:35:14.785	2:48.900	119.754	48.473	1:10.010	50.417
3	4:38:04.258	2:49.473	112.352	51.614	1:08.261	49.598
4	4:40:49.149	2:44.891	122.443	**46.799**	1:08.628	**49.464**
5	4:43:32.328	**2:43.179**	**122.995**	47.735	**:05.218**	50.226

(17) Steve Smyczek

Lap	Time of Day	Lap Tm	Spd	S1 Tm	S2 Tm	S3 Tm
1	14:30:17.701	3:03.944	108.622		1:11.249	50.982
2	4:33:02.778	2:45.077	119.754	48.831	1:06.673	49.573
3	4:35:46.017	**2:43.239**	126.417	46.703	1:07.050	49.486
4	4:38:32.721	2:46.704	108.911	50.661	1:07.558	**48.485**
5	4:41:19.375	2:46.654	93.157	46.947	1:09.921	49.786
6	4:44:03.741	2:44.366	**127.204**	**45.807**	**:06.626**	51.933

(171) David Brown

Lap	Time of Day	Lap Tm	Spd	S1 Tm	S2 Tm	S3 Tm
1	4:32:11.389	3:21.980	105.674		1:11.382	55.327
2	4:35:19.373	3:07.984	106.362	48.485	1:27.985	51.514
3	4:38:06.033	2:46.660	102.496	48.089	1:08.467	50.104
4	4:40:49.725	2:43.692	**117.686**	**47.059**	1:06.957	**49.676**
5	4:43:33.329	**2:43.604**	112.352	47.323	**:06.248**	50.033

(81) Ron Olsen

Lap	Time of Day	Lap Tm	Spd	S1 Tm	S2 Tm	S3 Tm
1	4:30:10.787	3:08.995	116.182		1:10.076	50.567
2	4:32:55.045	**2:44.258**	**119.579**	**46.541**	**:08.685**	**49.032**
3	4:35:44.495	2:49.450	96.113	47.594	1:11.983	49.873

(08) Aaron Johnson

Lap	Time of Day	Lap Tm	Spd	S1 Tm	S2 Tm	S3 Tm
1	4:31:54.476	3:24.004	77.017		1:19.318	53.064
2	4:34:49.763	2:55.287	104.061	51.773	1:13.384	50.130
3	4:38:38.952	3:49.189	107.621	51.931	2:06.436	50.822
4	4:41:24.784	2:45.832	113.916	46.526	1:10.658	**48.648**
5	4:44:09.329	**2:44.545**	**120.637**	**46.042**	**:07.833**	50.670

(22) Larry Funk

Lap	Time of Day	Lap Tm	Spd	S1 Tm	S2 Tm	S3 Tm
1	4:31:48.424	3:18.887	92.525		1:13.324	54.680
2	4:34:34.730	2:46.306	**123.553**	47.355	1:08.895	50.056
3	4:37:21.539	2:46.809				50.147
4	4:40:06.810	**2:45.271**	123.181		1:08.774	**50.051**
p5	4:43:09.457	3:02.647	123.181	**46.548**	**:07.926**	

(88) Taz Harvey

Lap	Time of Day	Lap Tm	Spd	S1 Tm	S2 Tm	S3 Tm
1	4:32:12.112	3:15.965	109.202		1:11.459	54.573
2	4:35:04.902	2:52.790	107.621	50.573	1:11.490	**50.727**
3	4:37:52.888	2:47.986	113.129	49.317	1:07.228	51.441
4	4:40:38.510	**2:45.622**	**114.876**	**48.304**	1:06.497	50.821
p5	4:43:44.778	3:06.268	114.075	48.674	**:06.345**	

(35) Michael Hart

Lap	Time of Day	Lap Tm	Spd	S1 Tm	S2 Tm	S3 Tm
1	4:32:09.561	3:16.422	112.352		1:11.352	53.628
2	4:35:01.522	2:51.961	107.905	49.065	1:11.604	51.292
3	4:37:51.587	2:50.065	119.404	48.302	1:09.392	52.371
4	4:40:38.761	2:47.174	119.930	48.100	1:07.853	**51.221**
5	4:43:25.075	**2:46.314**	**120.282**	**47.299**	**:07.294**	51.721

(72) Michael Froh

Lap	Time of Day	Lap Tm	Spd	S1 Tm	S2 Tm	S3 Tm
1	4:31:08.626	3:18.785	105.131		1:16.882	54.487
2	4:33:59.369	2:50.743	117.517	50.497	1:08.923	51.323
3	4:36:48.005	2:48.636	118.368	48.661	1:08.982	50.993
4	4:39:34.398	**2:46.393**	117.517	48.292	**:07.245**	**50.856**
5	4:42:21.726	2:47.328	**120.994**	47.801	1:07.539	51.988
6	4:45:09.475	2:47.749	119.930	**47.675**	1:07.681	52.393

(137) William Nick Engels

Lap	Time of Day	Lap Tm	Spd	S1 Tm	S2 Tm	S3 Tm
1	4:30:48.809	3:15.933	93.051		1:16.147	52.214
2	4:33:35.773	**2:46.964**	**121.896**	48.522	**:07.712**	50.730
3	4:36:53.601	3:17.828	121.533	49.229	1:38.179	**50.420**

(96) Tony Machi

Lap	Time of Day	Lap Tm	Spd	S1 Tm	S2 Tm	S3 Tm
1	4:30:23.631	3:07.648	114.876		1:12.076	52.878
2	4:38:18.953	7:55.322	71.185	5:43.998	1:17.709	53.615
3	4:41:11.768	2:52.815	118.711	49.038	1:11.448	52.329
4	4:43:59.991	**2:48.223**	**123.927**	**47.633**	**:08.875**	**51.715**

(74) Mike Gnadt

Lap	Time of Day	Lap Tm	Spd	S1 Tm	S2 Tm	S3 Tm
1	4:32:00.926	3:24.142	101.228		1:19.582	55.214
2	4:34:59.630	2:58.704	113.916	53.108	1:13.033	52.563
3	4:37:53.818	2:54.188	117.181	50.200	1:11.019	52.969
4	4:40:42.322	**2:48.504**	113.758	**48.047**	1:09.037	**51.420**
5	4:43:32.614	2:50.292	**120.282**	48.267	**:08.764**	53.261

(7) William Trainer

Lap	Time of Day	Lap Tm	Spd	S1 Tm	S2 Tm	S3 Tm
1	4:32:40.061	5:29.622	90.981		1:17.900	53.864
2	4:35:32.116	2:52.055	116.182	49.781	**:10.386**	**51.888**
3	4:38:24.929	2:52.813	118.884	48.734	1:10.490	53.589
4	4:41:15.939	**2:51.010**	110.829	48.312	1:10.652	52.046
5	4:44:07.442	2:51.503	**119.930**	**47.571**	1:10.960	52.972

(89) Jon Brakke

Lap	Time of Day	Lap Tm	Spd	S1 Tm	S2 Tm	S3 Tm
1	4:31:55.548	3:39.870	95.218		1:19.120	1:03.098
2	4:35:08.019	3:12.471	96.113	58.618	1:18.101	55.752
3	4:37:59.586	**2:51.567**	100.729	52.368	1:11.467	**47.732**

(25) Paul Stanton

Lap	Time of Day	Lap Tm	Spd	S1 Tm	S2 Tm	S3 Tm
1	4:32:54.165	4:03.269	63.307		1:13.689	52.030
2	4:35:47.112	**2:52.947**	**116.223**	51.192	1:10.838	**50.917**
3	4:38:46.100	2:58.988	80.583	52.691	1:14.130	52.167

(6) Rich Olsen

Lap	Time of Day	Lap Tm	Spd	S1 Tm	S2 Tm	S3 Tm
1	4:30:57.801	3:13.865	95.329		1:18.023	52.434
2	4:33:52.149	**2:54.348**	105.811	**49.331**	1:13.251	51.766
3	4:36:46.601	2:54.452	108.622	49.769	**:13.228**	**51.455**
4	4:39:44.079	2:57.478	**112.352**	51.259	1:13.582	52.637
5	4:42:40.947	2:56.868	105.131	50.182	1:14.284	52.402

(122) Riley Salyer

Lap	Time of Day	Lap Tm	Spd	S1 Tm	S2 Tm	S3 Tm
1	4:32:46.853	4:46.094	100.358		1:12.175	55.281
2	4:35:47.977	3:01.124	96.000	53.578	1:12.722	54.824
3	4:38:51.614	3:03.637	95.775	52.048	1:16.726	54.863
4	4:41:47.137	**2:55.523**	100.605	**51.274**	**:10.009**	**54.240**
5	4:44:45.023	2:57.886	**116.086**	51.949	1:10.454	55.483

(0) John Phillips

Lap	Time of Day	Lap Tm	Spd	S1 Tm	S2 Tm	S3 Tm
1	4:32:46.737	3:38.764	101.731		1:12.150	55.319
2	4:35:47.255	3:00.518	99.022	53.383	1:11.964	55.171
3	4:38:50.521	3:03.266	94.776	52.571	1:16.026	54.669
4	4:41:47.041	**2:56.520**	104.996	52.132	**:10.158**	**54.230**
5	4:44:44.597	2:57.556	**115.948**	**51.936**	1:10.374	55.246

(19) Joseph Gersch

Lap	Time of Day	Lap Tm	Spd	S1 Tm	S2 Tm	S3 Tm
1	4:31:10.413	3:18.419	103.273		1:15.610	55.866
2	4:34:10.033	2:59.620	104.061	53.816	1:10.847	54.957
3	4:37:07.883	2:57.850	104.194	52.666	1:10.262	54.922
4	4:40:04.458	**2:56.575**	**116.362**	**52.072**	1:09.944	**54.559**
5	4:43:01.367	2:56.909	106.223	52.781	**:09.363**	54.765

(99) Rob Piekarczyk

Lap	Time of Day	Lap Tm	Spd	S1 Tm	S2 Tm	S3 Tm
1	4:31:13.003	3:18.735	101.103		1:16.630	56.509
2	4:34:15.256	3:02.253	104.194	55.239	1:11.872	55.142
3	4:37:16.198	3:00.942				56.534
4	4:40:16.155	2:59.957	106.223		1:12.760	55.041



Road America Hoosier Super Tour

Group 3 EP,FP,HP,GTL,B-Spec

Road America 3 Segments 4.048 miles

Grp 3 EP,FP,HP,GTL,B-Spec Qual 1

6/12/2020 14:05

Qualifying (20:00 Time) started at 14:26:59

Lap	Time of Day	Lap Tm	Spd	S1 Tm	S2 Tm	S3 Tm
5	.4:43:13.259	**2:57.104**	**)6.500**	**52.221**	**:10.177**	**54.706**
(134) Chris Taylor						
1	.4:31:52.325	3:25.702	.02.883		1:15.884	58.034
2	.4:34:54.070	3:01.745	95.887	53.422	1:13.423	54.900
3	.4:37:55.484	3:01.414	**)6.086**	52.566	1:13.131	55.717
4	.4:40:55.749	3:00.265	.05.131	53.087	1:12.368	54.810
5	.4:43:53.573	**2:57.824**	.05.266	**51.911**	**:11.160**	**54.753**
(84) Fritz Wilke						
1	.4:31:45.133	3:24.947	.03.929		1:16.156	56.301
2	.4:34:45.704	3:00.571	.03.403	53.358	1:11.860	55.353
3	.4:37:53.263	3:07.559	97.487	57.124	1:14.870	55.565
4	.4:40:51.122	**2:57.859**	**)5.811**	**52.315**	1:11.523	**54.021**
5	.4:43:51.331	3:00.209	.05.811	53.468	**:11.518**	55.223
(76) James Melady						
1	.4:32:13.577	3:39.062	80.583		1:24.697	59.519
2	.4:35:22.473	3:08.896	.01.479	52.582	1:19.226	57.088
3	.4:38:27.336	3:04.863	.00.113	51.920	1:16.573	56.370
4	.4:41:30.503	3:03.167	78.722	51.914	1:16.343	**54.910**
5	.4:44:28.546	**2:58.043**	**.2.044**	**50.431**	**:11.696**	55.916
(181) Rick Harris						
1	.4:31:02.095	3:26.745	.00.358		1:24.402	56.043
2	.4:34:21.312	3:19.217	.00.235	1:11.774	1:12.172	55.271
3	.4:37:21.100	2:59.788				54.862
4	.4:40:20.275	2:59.175	.04.061		1:12.233	**54.668**
5	.4:43:18.686	**2:58.411**	**)4.460**	**52.375**	**:11.020**	55.016
(33) Robert Bax						
1	.4:30:26.716	3:26.438	.02.883		1:17.333	55.795
2	.4:33:26.885	3:00.169	.04.460	53.543	1:12.037	**54.589**
3	.4:36:26.898	3:00.013	.04.194	52.951		
4	.4:39:26.367	2:59.469	.04.194	52.427	1:12.068	54.974
5	.4:42:25.296	**2:58.929**	**)4.593**	**52.274**	**:11.341**	55.314
(10) Mike Origer						
1	.4:31:36.701	3:34.215	.09.788		1:12.999	1:14.444
2	.4:34:35.660	**2:58.959**	**.6.182**	**50.394**	**:12.404**	**56.161**
(174) James Rogerson						
1	.4:31:11.339	3:14.396	.02.240		1:15.736	56.350
2	.4:34:11.399	**3:00.060**	.03.929	53.450	**:10.995**	**55.615**
3	.4:37:13.744	3:02.345	.02.240	53.531	1:12.686	56.128
4	.4:40:17.166	3:03.422	.02.368	**53.160**	1:13.862	56.400
5	.4:43:17.872	3:00.706	**)4.593**	53.233	1:11.142	56.331
(14) Robert Iversen						
1	.4:32:03.025	3:29.567	87.385		1:21.271	58.597
2	.4:35:12.316	3:09.291	.01.731	54.513	1:18.957	55.821
3	.4:38:29.822	3:17.506	99.990	54.901	1:25.214	57.391
4	.4:41:36.604	3:06.782	91.592	53.803	1:17.612	**55.367**
5	.4:44:36.929	**3:00.325**	**)3.534**	**52.579**	**:11.804**	55.942
(91) Kent Carter						
1	.4:32:07.661	3:26.478	.01.479		1:14.844	57.363
2	.4:35:14.853	3:07.192	.02.883	56.579	1:14.479	**56.134**
3	.4:38:19.531	3:04.678	.00.358	54.348	1:13.967	56.363
4	.4:41:23.068	**3:03.537**	**)3.929**	**53.122**	1:13.866	56.549
5	.4:44:29.372	3:06.304	98.190	54.565	**:13.117**	58.622
(95) James Simaras						
1	.4:31:43.995	**3:29.636**	**82.120**		**:17.866**	**53.772**

Lap	Time of Day	Lap Tm	Spd	S1 Tm	S2 Tm	S3 Tm