

VIR Hoosier Racing Tire Super Tour

Group 8 FF,FV,F5 — Virginia International Raceway 3.270 miles

Grp 8 FF,FV,F5 Race 1 — 4/13/2019 16:45

Race (25:00 Time) started at 18:43:59

(34) Wiley Clinton McMahan

Lap	Time of Day	Lap Tm	S1 Tm	S2 Tm	SPd	S3 Tm
1	18:46:06.740	2:06.806	47.072	45.800	136.200	33.934
2	18:48:08.737	**2:01.997**	**43.667**	**45.167**	**136.656**	**33.163**
3	18:50:18.842	2:10.105				
4	18:54:31.632	4:12.790				
5	18:59:10.026	4:38.394				
6	19:01:12.890	2:02.864				
7	19:03:35.255	2:22.365				

(81) Dexter Czuba

Lap	Time of Day	Lap Tm	S1 Tm	S2 Tm	SPd	S3 Tm
1	18:46:09.127	2:09.284	48.278	46.545	124.763	34.461
2	18:48:12.383	**2:03.256**	**43.625**	45.977	131.172	**33.654**
3	18:50:20.490	2:08.107	43.632	**45.564**	132.878	38.911
4	18:54:33.104	4:12.614	1:13.760	1:44.932	44.705	1:13.922
5	18:59:10.286	4:37.182	1:54.441	1:43.633	63.300	59.108
6	19:01:15.558	2:05.272	45.347	45.638	**133.094**	34.287
7	19:03:38.932	2:23.374	43.693	46.819	118.263	52.862

(83) Tyler O'Connor

Lap	Time of Day	Lap Tm	S1 Tm	S2 Tm	SPd	S3 Tm
1	18:46:08.466	2:08.679	47.587	47.049	127.290	34.043
2	18:48:11.760	**2:03.294**	43.251	46.365	126.894	33.678
3	18:50:19.860	2:08.100	**43.125**	**46.092**	128.693	38.883
4	18:54:32.508	4:12.648	1:13.857	1:44.760	46.196	1:14.031
5	18:59:10.027	4:37.519	1:54.287	1:43.545	56.908	59.687
6	19:01:14.879	2:04.852	44.992	46.244	**130.127**	**33.616**
7	19:03:39.647	2:24.768	44.320	47.367	120.531	53.081

(46) Eric McRee

Lap	Time of Day	Lap Tm	S1 Tm	S2 Tm	SPd	S3 Tm
1	18:46:13.834	2:13.056	49.126	48.300	137.576	35.630
2	18:48:19.834	**2:06.000**	45.017	46.455	136.884	34.528
3	18:50:26.633	2:06.799	44.797	47.572	135.748	34.430
4	18:54:33.783	4:07.150	1:08.394	1:45.041	44.486	1:13.715
5	18:59:10.574	4:36.791	1:54.677	1:43.487	60.894	58.627
6	19:01:16.928	2:06.354	46.318	46.089	137.808	**33.947**
7	19:03:40.656	2:23.728	**44.236**	**45.338**	**139.216**	54.154

(27) Ray Rivard

Lap	Time of Day	Lap Tm	S1 Tm	S2 Tm	SPd	S3 Tm
1	18:46:14.656	2:14.051	49.908	48.676	**133.094**	35.467
2	18:48:21.470	**2:06.814**	44.793	47.528	128.693	34.493
3	18:50:28.904	2:07.434	44.378	47.493	129.100	35.563
4	18:54:34.427	4:05.523	1:06.691	1:45.670	47.429	1:13.162
5	18:59:10.495	4:36.068	1:54.696	1:43.589	60.265	57.783
6	19:01:17.768	2:07.273	45.712	**47.231**	130.752	**34.330**
7	19:03:41.442	2:23.674	**44.089**	48.554	128.491	51.031

(85) David H. Livingston, Jr.

Lap	Time of Day	Lap Tm	S1 Tm	S2 Tm	SPd	S3 Tm
1	18:46:15.284	2:15.344	50.970	48.371	130.127	36.003
2	18:48:23.244	**2:07.960**	45.481	47.523	**131.806**	**34.956**
3	18:50:32.943	2:09.699	45.624	47.270	131.172	36.805
4	18:54:37.981	4:05.038	1:05.199	1:45.714	45.249	1:14.125
5	18:59:11.133	4:33.152	1:54.630	1:42.579	58.205	55.943
6	19:01:20.461	2:09.328	46.881	**47.123**	129.714	35.324
7	19:03:42.487	2:22.026	**45.322**	48.807	121.067	47.897

(57) Chris Smith

Lap	Time of Day	Lap Tm	S1 Tm	S2 Tm	SPd	S3 Tm
1	18:46:14.658	2:14.358	49.184	49.507	127.488	35.667
2	18:48:22.121	**2:07.463**	45.242	**47.429**	**131.594**	34.792
3	18:50:29.598	2:07.477	**45.059**	47.776	127.887	**34.642**
4	18:54:36.045	4:06.447	1:06.940	1:45.764	47.650	1:13.743
5	18:59:10.778	4:34.733	1:54.858	1:42.795	55.328	57.080
6	19:01:20.600	2:09.822	46.820	47.665	129.714	35.337
7	19:03:43.566	2:22.966	45.405	48.785	122.335	48.776

(9) F Russell Strate, Jr.

Lap	Time of Day	Lap Tm	S1 Tm	S2 Tm	SPd	S3 Tm
1	18:46:15.867	2:15.524	51.061	48.526	**131.806**	35.937
2	18:48:23.422	**2:07.555**	45.395	47.614	128.491	**34.546**
3	18:50:31.593	2:08.171	**44.859**	**47.022**	119.649	36.290
4	18:54:37.268	4:05.675	1:05.729	1:45.751	46.939	1:14.195
5	18:59:11.309	4:34.041	1:54.610	1:42.554	56.829	56.877
6	19:01:21.973	2:10.664	48.072	47.440	130.962	35.152
7	19:03:44.445	2:22.472	46.050	50.301	130.752	46.121

(18) Gary Gecelter

Lap	Time of Day	Lap Tm	S1 Tm	S2 Tm	SPd	S3 Tm
1	18:46:22.034	2:21.126	53.683	50.171	126.698	37.272
2	18:48:33.813	**2:11.779**	46.468	48.967	128.491	36.344
3	18:50:47.825	2:14.012	**46.319**	49.262	127.092	38.431
4	18:54:41.893	3:54.068	53.818	1:45.828	40.677	1:14.422
5	18:59:11.684	4:29.791	1:54.857	1:42.246	58.707	52.688
6	19:01:24.274	2:12.590	48.476	**48.129**	**129.714**	**35.985**
7	19:03:45.530	2:21.256	47.453	50.615	128.088	43.188

(155) Alex Scaler

Lap	Time of Day	Lap Tm	S1 Tm	S2 Tm	SPd	S3 Tm
1	18:46:16.444	2:16.020	50.848	48.777	127.092	36.395
2	18:48:25.156	**2:08.712**	45.286	**48.152**	125.337	35.274
3	18:50:33.877	2:08.721	**45.111**	48.342	122.152	**35.268**
4	18:54:39.996	4:06.119	1:05.709	1:45.468	48.326	1:14.942
5	18:59:11.643	4:31.647	1:54.285	1:42.569	62.287	54.793
6	19:01:24.364	2:12.721	48.706	48.249	**128.693**	35.766
7	19:03:46.641	2:22.277	47.517	51.755	119.299	43.005

(91) Alex Trubey

Lap	Time of Day	Lap Tm	S1 Tm	S2 Tm	SPd	S3 Tm
1	18:46:42.700	2:41.654	1:09.861	52.440	128.693	39.353
2	18:49:04.000	2:21.300	50.472	51.635	129.100	39.193
3	18:51:26.186	2:22.186	50.723	52.036	127.887	39.427
4	18:54:47.850	3:21.664	50.779	1:15.880	41.758	1:15.005
5	18:59:13.721	4:25.871	1:53.958	1:44.918	69.490	46.995
6	19:01:30.719	**2:16.998**	49.423	**50.232**	**132.019**	**37.343**
7	19:03:50.063	2:19.344	**48.523**	52.172	128.896	38.649

(55) Robert Gray

Lap	Time of Day	Lap Tm	S1 Tm	S2 Tm	SPd	S3 Tm
1	18:46:23.593	2:21.986	52.373	51.570	**124.573**	38.043
2	18:48:41.576	**2:17.983**	**48.315**	52.153	119.824	**37.515**
3	18:50:59.951	2:18.375	48.322	51.075	119.125	38.978
4	18:54:43.565	3:43.614	50.079	1:38.327	35.469	1:15.208
5	18:59:12.572	4:29.007	1:54.231	1:43.167	68.557	51.609
6	19:01:31.050	2:18.478	49.979	**50.553**	121.426	37.946
7	19:03:50.605	2:19.555	48.868	53.007	121.788	37.680

(67) John W. Walbran

Lap	Time of Day	Lap Tm	S1 Tm	S2 Tm	SPd	S3 Tm
1	18:46:28.644	2:26.284	55.420	51.773	**134.629**	39.091
2	18:48:49.535	2:20.891	50.534	51.697	133.967	38.660
3	18:51:10.339	2:20.804	**48.329**	53.531	100.889	38.944
4	18:54:45.688	3:35.349	51.680	1:28.162	37.162	1:15.507
5	18:59:14.120	4:28.432	1:54.435	1:42.881	72.575	51.116
6	19:01:31.448	**2:17.328**	49.898	**49.794**	129.714	**37.636**
7	19:03:55.155	2:23.707	49.416	56.095	132.233	38.196

(58) H Cory McLeod

Lap	Time of Day	Lap Tm	S1 Tm	S2 Tm	SPd	S3 Tm
1	18:46:34.745	2:31.662	59.891	54.305	126.894	37.466
2	18:48:50.171	**2:15.426**	**47.885**	50.419	127.488	**37.122**
3	18:51:11.338	2:21.167	48.242	52.699	87.871	40.226
4	18:54:46.987	3:35.649	51.423	1:29.505	45.962	1:14.721
5	18:59:14.443	4:27.456	1:54.271	1:45.159	67.817	48.026
6	19:01:31.823	2:17.380	50.191	**49.952**	**129.100**	37.237
7	19:03:57.669	2:25.846	48.465	58.218	123.444	39.163

(71) Donald Baggett

Lap	Time of Day	Lap Tm	S1 Tm	S2 Tm	SPd	S3 Tm
1	18:46:19.140	2:18.514	52.238	49.642	131.383	36.634
2	18:48:30.639	**2:11.499**	**46.584**	48.827	130.543	36.088
3	18:50:46.626	2:15.987	47.242	51.170	129.304	37.575
4	18:54:40.886	3:54.260	53.997	1:45.851	42.124	1:14.412
5	18:59:12.177	4:31.291	1:54.081	1:43.130	59.260	54.080
6	19:01:24.452	2:12.275	48.979	**48.452**	**133.967**	**34.844**
7	19:04:04.520	2:40.068	1:05.357	54.669	126.894	40.042



VIR Hoosier Racing Tire Super Tour

Group 8 FF,FV,F5 — Virginia International Raceway 3.270 miles

Grp 8 FF,FV,F5 Race 1 — 4/13/2019 16:45

Race (25:00 Time) started at 18:43:59

(52) Mitchell Ferguson

Lap	Time of Day	Lap Tm	S1 Tm	S2 Tm	SPd	S3 Tm
1	18:47:12.733	2:26.214	53.658	**53.655**	111.335	38.901
2	18:49:35.468	**2:22.735**	49.867	54.105	110.732	38.763
3	18:52:04.789	2:29.321	52.496	55.974	102.535	40.851
4	18:54:55.280	2:50.491	51.187	55.591	103.052	1:03.713
5	18:59:19.620	4:24.340	1:51.555	1:46.205	72.899	46.580
6	19:01:43.839	2:24.219	51.811	53.793	**111.792**	**38.615**
7	19:04:07.766	2:23.927	**49.086**	55.489	106.268	39.352

(61) Jonathan Weisheit

Lap	Time of Day	Lap Tm	S1 Tm	S2 Tm	SPd	S3 Tm
1	18:47:12.144	2:26.615	52.656	54.543	108.526	39.416
2	18:49:34.876	**2:22.732**	**49.739**	**54.428**	108.815	38.565
3	18:52:00.403	2:25.527	51.428	55.090	108.526	39.009
4	18:54:52.448	2:52.045	52.637	55.326	108.960	1:04.082
5	18:59:17.466	4:25.018	1:51.442	1:46.097	78.728	47.479
6	19:01:43.561	2:26.095	51.719	55.879	**110.432**	**38.497**
7	19:04:08.558	2:24.997	50.037	55.316	106.963	39.644

(26) Brandon Abbott

Lap	Time of Day	Lap Tm	S1 Tm	S2 Tm	SPd	S3 Tm
1	18:47:13.338	2:27.467	54.505	53.668	113.975	39.294
2	18:49:35.414	**2:22.076**	50.184	**53.660**	**114.134**	**38.232**
3	18:52:05.475	2:30.061	54.531	55.289	90.800	40.241
4	18:54:57.116	2:51.641	52.175	55.260	105.718	1:04.206
5	18:59:19.182	4:22.066	1:52.028	1:45.209	71.684	44.829
6	19:01:43.830	2:24.648	**50.075**	55.451	105.445	39.122
7	19:04:09.754	2:25.924	50.955	55.838	104.501	39.131

(30) Donnie Isley

Lap	Time of Day	Lap Tm	S1 Tm	S2 Tm	SPd	S3 Tm
1	18:47:12.786	2:26.826	53.345	54.444	112.253	39.037
2	18:49:36.149	**2:23.363**	**49.945**	**54.341**	**113.658**	39.077
3	18:52:06.036	2:29.887	54.469	55.578	103.574	39.840
4	18:54:58.903	2:52.867	52.523	54.875	104.769	1:05.469
5	18:59:19.532	4:20.629	1:52.212	1:44.925	73.095	43.492
6	19:01:43.902	2:24.370	50.582	55.050	111.184	**38.738**
7	19:04:10.167	2:26.265	51.094	55.792	105.718	39.379

(2) Zachary Whitston

Lap	Time of Day	Lap Tm	S1 Tm	S2 Tm	SPd	S3 Tm
1	18:47:16.136	2:28.655	54.688	54.212	108.238	39.755
2	18:49:38.597	**2:22.461**	**50.075**	53.875	111.335	38.511
3	18:52:10.577	2:31.980	54.730	56.378	106.130	40.872
4	18:55:02.822	2:52.245	51.756	54.520	108.670	1:05.969
5	18:59:21.807	4:18.985	1:52.293	1:44.366	62.429	42.326
6	19:01:44.588	2:22.781	52.128	**52.951**	**112.562**	**37.702**
7	19:04:10.532	2:25.944	51.003	55.753	101.390	39.188

(75) Brian Farnham

Lap	Time of Day	Lap Tm	S1 Tm	S2 Tm	SPd	S3 Tm
1	18:47:12.258	2:26.414	52.545	54.474	107.952	39.395
2	18:49:35.357	**2:23.099**	**49.982**	54.183	109.691	38.934
3	18:52:04.445	2:29.088	51.946	55.873	106.684	41.269
4	18:54:53.920	2:49.475	51.166	55.414	106.130	1:02.895
5	18:59:17.670	4:23.750	1:52.141	1:45.115	79.340	46.494
6	19:01:44.970	2:27.300	55.285	**54.099**	**113.975**	**37.916**
7	19:04:12.033	2:27.063	51.272	55.745	110.432	40.046

(25) Andrew Thomas Abbott

Lap	Time of Day	Lap Tm	S1 Tm	S2 Tm	SPd	S3 Tm
1	18:47:13.426	2:26.194	53.291	53.629	112.717	39.274
2	18:49:36.287	**2:22.861**	50.575	**53.596**	**112.873**	38.690
3	18:52:06.458	2:30.171	54.882	55.648	109.691	39.641
4	18:55:00.366	2:53.908	52.981	54.713	105.581	1:06.214
5	18:59:19.423	4:19.057	1:52.349	1:44.816	67.094	41.892
6	19:01:44.492	2:25.069	**50.483**	56.339	107.668	**38.247**
7	19:04:13.223	2:28.731	52.643	56.668	107.810	39.420

(113) Hunter Phelps-Barron

Lap	Time of Day	Lap Tm	S1 Tm	S2 Tm	SPd	S3 Tm
1	18:47:15.728	2:29.150	55.054	54.703	**113.029**	**39.393**
2	18:49:38.623	**2:22.895**	**50.030**	53.199	111.639	39.666
3	18:52:11.587	2:32.964	55.482	56.069	108.960	41.413
4	18:55:03.665	2:52.078	51.086	54.532	106.824	1:06.460
5	18:59:22.681	4:19.016	1:51.985	1:44.343	60.399	42.688
6	19:01:47.240	2:24.559	52.129	**52.966**	112.253	39.464
7	19:04:13.782	2:26.542	51.205	55.681	106.268	39.656

(11) Russell Fredericks

Lap	Time of Day	Lap Tm	S1 Tm	S2 Tm	SPd	S3 Tm
1	18:47:15.296	2:27.332	53.753	54.395	111.639	39.184
2	18:49:39.694	**2:24.398**	**50.354**	54.516	107.244	39.528
3	18:52:12.051	2:32.357	54.642	56.417	112.407	41.298
4	18:55:04.344	2:52.293	51.222	55.086	111.335	1:05.985
5	18:59:23.019	4:18.675	1:52.019	1:43.972	60.355	42.684
6	19:01:47.431	2:24.412	52.212	**53.371**	**113.186**	**38.829**
7	19:04:14.154	2:26.723	51.887	55.143	109.544	39.693

(5) Ron Whitston

Lap	Time of Day	Lap Tm	S1 Tm	S2 Tm	SPd	S3 Tm
1	18:47:14.443	2:28.630	55.268	54.520	110.432	**38.842**
2	18:49:37.729	**2:23.286**	**50.038**	53.976	107.244	39.272
3	18:52:09.703	2:31.974	53.840	57.627	108.670	40.507
4	18:55:01.769	2:52.066	50.972	55.245	109.691	1:05.849
5	18:59:20.876	4:19.107	1:52.257	1:44.435	63.447	42.415
6	19:01:48.657	2:27.781	55.029	**53.390**	**113.343**	39.362
7	19:04:17.085	2:28.428	52.115	55.295	111.184	41.018

(23) Charlie Rogers

Lap	Time of Day	Lap Tm	S1 Tm	S2 Tm	SPd	S3 Tm
1	18:47:16.763	2:28.899	54.690	55.124	108.382	39.085
2	18:49:40.339	2:23.576	50.191	54.311	108.526	39.074
3	18:52:14.009	2:33.670	56.815	56.783	102.663	40.072
4	18:55:06.369	2:52.360	50.657	55.853	108.526	1:05.850
5	18:59:27.428	4:21.059	1:52.524	1:44.493	75.597	44.042
6	19:01:49.786	**2:22.358**	**50.107**	**53.746**	107.810	**38.505**
7	19:04:17.953	2:28.167	52.156	55.006	**109.251**	41.005

(16) Chuck McAbee

Lap	Time of Day	Lap Tm	S1 Tm	S2 Tm	SPd	S3 Tm
1	18:46:37.162	2:34.428	59.828	55.020	**125.337**	**39.580**
2	18:49:03.791	**2:26.629**	**51.587**	**53.894**	123.258	41.148
3	18:51:34.460	2:30.669	53.611	55.131	123.072	41.927
4	18:54:50.239	3:15.779	55.278	1:04.164	46.039	1:16.337
5	18:59:15.925	4:25.686	1:52.763	1:45.307	67.537	47.616
6	19:01:46.053	2:30.128	52.505	54.204	122.887	43.419
7	19:04:20.988	2:34.935	58.523	55.851	124.384	40.561

(74) Stuart Delaney

Lap	Time of Day	Lap Tm	S1 Tm	S2 Tm	SPd	S3 Tm
1	18:47:17.374	2:28.881	55.094	54.921	110.732	38.866
2	18:49:41.115	**2:23.741**	**50.207**	**54.713**	111.184	**38.821**
3	18:52:14.310	2:33.195	56.599	57.373	110.582	39.223
4	18:55:07.964	2:53.654	50.721	55.954	**112.717**	1:06.979
5	18:59:27.834	4:19.870	1:52.222	1:44.231	76.303	43.417
6	19:01:53.328	2:25.494	50.526	54.936	109.839	40.032
7	19:04:23.378	2:30.050	53.353	56.879	109.839	39.818

(175) Andy Pastore

Lap	Time of Day	Lap Tm	S1 Tm	S2 Tm	SPd	S3 Tm
1	18:47:18.712	2:29.793	55.198	55.016	**110.432**	39.579
2	18:49:41.416	**2:22.704**	**49.641**	**54.485**	109.987	**38.578**
3	18:52:15.010	2:33.594	57.018	57.416	108.815	39.160
4	18:55:08.556	2:53.546	50.657	56.035	109.691	1:06.854
5	18:59:28.737	4:20.181	1:52.586	1:43.946	79.649	43.649
6	19:01:53.548	2:24.811	50.273	54.515	109.691	40.023
7	19:04:23.602	2:30.054	53.540	57.297	108.670	39.217

(01) Rick Ruckman

Lap	Time of Day	Lap Tm	S1 Tm	S2 Tm	SPd	S3 Tm
1	18:47:22.291	2:31.947	55.476	55.835	104.235	**40.636**
2	18:49:48.686	**2:26.395**	**50.305**	**54.624**	**107.668**	41.466
3	18:52:23.334	2:34.648	52.798	59.904	104.635	41.946
4	18:55:11.312	2:47.978	51.589	55.921	104.635	1:00.468
5	18:59:32.134	4:20.822	1:53.376	1:43.554	75.387	43.892
6	19:02:01.701	2:29.567	51.576	56.810	103.837	41.181
7	19:04:33.805	2:32.104	52.557	57.456	104.102	42.091

(60) Jeffrey Filipkowski



VIR Hoosier Racing Tire Super Tour

Group 8 FF,FV,F5 — Virginia International Raceway 3.270 miles

Grp 8 FF,FV,F5 Race 1 — 4/13/2019 16:45

Race (25:00 Time) started at 18:43:59

Lap	Time of Day	Lap Tm	S1 Tm	S2 Tm	SPd	S3 Tm
1	18:47:13.775	2:27.540	53.730	54.023	**111.792**	39.787
2	18:49:37.720	**2:23.945**	**50.136**	54.354	109.987	39.455
3	18:52:09.922	2:32.202	54.282	57.412	108.526	40.508
4	18:55:02.257	2:52.335	51.544	55.069	108.526	1:05.722
5	18:59:21.683	4:19.426	1:52.215	1:44.497	60.623	42.714
6	19:01:45.910	2:24.227	52.435	**53.666**	110.432	**38.126**
7	19:04:35.032	2:49.122	1:08.736	58.049	95.915	42.337

(76) Gary Kittell

Lap	Time of Day	Lap Tm	S1 Tm	S2 Tm	SPd	S3 Tm
1	18:47:21.118	2:31.296	55.486	55.801	**107.952**	**40.009**
2	18:49:48.899	**2:27.781**	**50.503**	**55.649**	102.150	41.629
3	18:52:23.969	2:35.070	52.946	1:00.079	102.150	42.045
4	18:55:14.027	2:50.058	52.659	57.351	102.278	1:00.048
5	18:59:33.777	4:19.750	1:52.124	1:44.097	78.201	43.529
6	19:02:05.544	2:31.767	54.670	56.898	102.406	40.199
7	19:04:36.178	2:30.634	51.183	56.666	92.235	42.785

(40) Chris Caruso

Lap	Time of Day	Lap Tm	S1 Tm	S2 Tm	SPd	S3 Tm
1	18:47:34.603	2:43.379	57.483	1:01.254	100.393	44.642
2	18:50:13.931	2:39.328	55.083	1:00.153	101.014	44.092
3	18:52:58.431	2:44.500	57.527	1:00.984	99.295	45.989
4	18:55:37.728	2:39.297	55.976	59.551	101.139	43.770
5	18:59:38.006	4:00.278	1:31.788	1:43.989	74.156	44.501
6	19:02:14.563	2:36.557	53.307	**58.931**	**104.769**	44.319
7	19:04:50.669	**2:36.106**	**53.064**	1:00.137	101.390	**42.905**

(72) David Cardillo

Lap	Time of Day	Lap Tm	S1 Tm	S2 Tm	SPd	S3 Tm
1	18:47:30.690	2:40.134	57.064	**59.053**	97.170	44.017
2	18:50:10.975	2:40.285	55.012	59.676	92.969	45.597
3	18:52:54.599	2:43.624	59.068	59.344	104.102	45.212
4	18:55:35.517	2:40.918	56.685	59.261	103.443	44.972
5	18:59:36.185	4:00.668	1:32.306	1:44.447	77.607	43.915
6	19:02:14.262	**2:38.077**	**54.761**	59.114	**106.268**	44.202
7	19:04:55.941	2:41.679	57.624	1:00.479	105.718	**43.576**

(8) Ray Qualls

Lap	Time of Day	Lap Tm	S1 Tm	S2 Tm	SPd	S3 Tm
1	18:47:19.984	2:30.788	55.403	56.135	**107.668**	39.250
2	18:49:44.140	**2:24.156**	**49.953**	**55.118**	107.385	**39.085**
3	18:52:19.509	2:35.369	55.840	59.058	102.663	40.471
4	18:55:10.419	2:50.910	50.844	56.995	100.147	1:03.071
5	18:59:31.479	4:21.060	1:52.624	1:44.362	77.681	44.074
6	19:02:16.599	2:45.120	51.751	1:13.074	104.235	40.295
7	19:04:56.638	2:40.039	55.769	1:00.315	103.706	43.955

(99) Gregory Bruns

Lap	Time of Day	Lap Tm	S1 Tm	S2 Tm	SPd	S3 Tm
1	18:47:16.256	2:28.323	54.939	54.922	**111.792**	**38.462**
2	18:49:39.855	**2:23.599**	**50.498**	**54.378**	108.815	38.723
3	18:52:12.756	2:32.901	56.426	57.304	105.309	39.171
4	18:55:05.213	2:52.457	51.503	55.339	107.385	1:05.615
5	18:59:28.026	4:22.813	1:52.460	1:44.624	67.204	45.729
6	19:02:37.497	3:09.471	50.789	54.564	110.732	1:24.118
7	19:05:08.763	2:31.266	54.369	57.140	102.663	39.757

(39) Pete Meck

Lap	Time of Day	Lap Tm	S1 Tm	S2 Tm	SPd	S3 Tm
1	18:47:19.004	2:30.483	55.483	55.190	**106.545**	39.810
2	18:49:43.454	**2:24.450**	**50.456**	**55.146**	103.312	**38.848**
3	18:52:18.134	2:34.680	55.829	58.913	101.642	39.938
4	18:55:09.301	2:51.167	51.531	57.274	100.640	1:02.362
5	18:59:29.005	4:19.704	1:52.470	1:44.050	77.681	43.184
6	19:03:07.336	3:38.331	1:55.147	59.148	88.923	44.036
7	19:05:49.057	2:41.721	57.368	1:00.687	98.815	43.666

(66) Jeff DeLong

Lap	Time of Day	Lap Tm	S1 Tm	S2 Tm	SPd	S3 Tm
1	18:46:31.062	2:29.963	1:02.179	51.029	127.488	36.755
2	18:48:49.645	2:18.583	48.354	52.263	125.723	37.966
3	18:51:05.416	2:15.771	**46.290**	51.097	110.882	38.384
4	18:54:44.447	3:39.031	51.487	1:32.124	34.893	1:15.420
5	18:59:13.323	4:28.876	1:54.422	1:43.011	69.079	51.443
6	19:01:24.817	**2:11.494**	48.418	**48.353**	**130.543**	**34.723**

(69) Dean Curtis

Lap	Time of Day	Lap Tm	S1 Tm	S2 Tm	SPd	S3 Tm
1	18:47:21.485	2:31.730	55.854	55.864	103.443	40.012
2	18:49:49.169	**2:27.684**	**51.014**	**55.837**	103.837	40.833
3	18:52:25.638	2:36.469	53.566	1:00.131	103.052	42.772
4	18:55:15.045	2:49.407	51.663	57.400	98.103	1:00.344
5	18:59:33.859	4:18.814	1:51.984	1:44.291	74.426	42.539
6	19:02:05.749	2:31.890	55.527	56.449	**104.635**	**39.914**

(12) Andrew Whitston

Lap	Time of Day	Lap Tm	S1 Tm	S2 Tm	SPd	S3 Tm
1	18:47:12.605	2:27.135	53.508	54.270	**111.033**	39.357
2	18:49:34.941	**2:22.336**	**49.865**	**54.033**	109.839	**38.438**
3	18:52:04.979	2:30.038	54.544	55.049	95.356	40.445
4	18:54:56.042	2:51.063	51.247	55.813	105.039	1:04.003
5	18:59:19.300	4:23.258	1:51.500	1:46.112	71.496	45.646

(80) Stevan Davis

Lap	Time of Day	Lap Tm	S1 Tm	S2 Tm	SPd	S3 Tm
1	18:47:12.575	2:26.932	53.084	54.209	111.792	39.639
2	18:49:36.137	**2:23.562**	**51.155**	**53.668**	**114.134**	**38.739**
3	18:52:05.685	2:29.548	54.236	55.583	107.952	39.729
4	18:54:58.196	2:52.511	52.301	55.249	105.039	1:04.961
5	18:59:20.006	4:21.810	1:52.407	1:44.992	69.313	44.411

(14) Don Napier

Lap	Time of Day	Lap Tm	S1 Tm	S2 Tm	SPd	S3 Tm
1	18:46:32.456	**2:30.636**	**57.068**	**53.129**	**125.337**	**40.439**

Anna Crissman Chief of Timing & Scoring — Orbits

Steve Pence Race Director

www.mylaps.com

Licensed to: Sports Car Club of America

Printed: 4/13/2019 7:11:28 PM